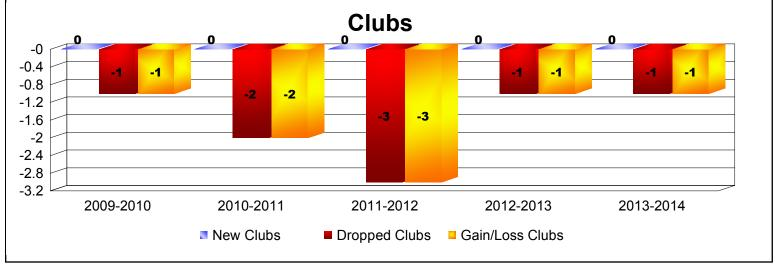
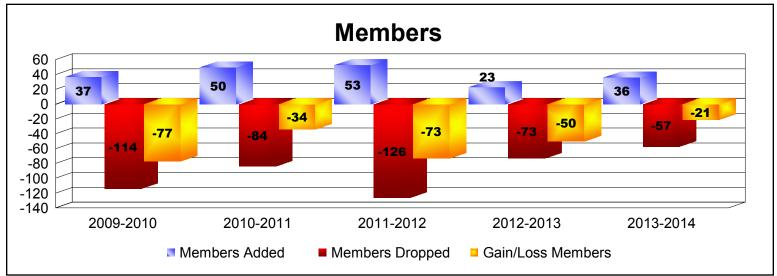
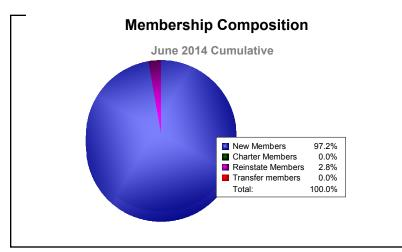
District 101 N

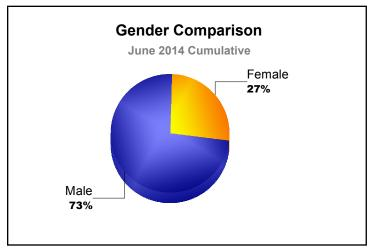
As of June 2014 Cumulative

Year	New Clubs	Dropped Clubs	Gain/ Loss Clubs	New Members	Charter Members	Reinstate Members	Transfer Members	Total Member Added	Total Members Dropped	Gain/ Loss Members
2009-2010	0	-1	-1	31	0	0	6	37	-114	-77
2010-2011	0	-2	-2	49	0	0	1	50	-84	-34
2011-2012	0	-3	-3	51	0	0	2	53	-126	-73
2012-2013	0	-1	-1	22	0	0	1	23	-73	-50
2013-2014	0	-1	-1	35	0	1	0	36	-57	-21
Average	0	-2	-2	38	0	0	2	40	-91	-51









MBR0065 Page 1 of 1 9/2/2014 12:32:45PM